



Over 30 Years of Pushing Boundaries

EASIER LIVESTOCK HANDLING

CATTLE



YARDS



CRUSHES



LOADING RAMPS



RACE SYSTEMS



PANELS

SHEEP



YARDS



HANDLERS



LOADING RAMPS



DRAFT MODULE



PANELS



TRUSTED & CERTIFIED



ARROWQUIP

Cattle Handling Equipment



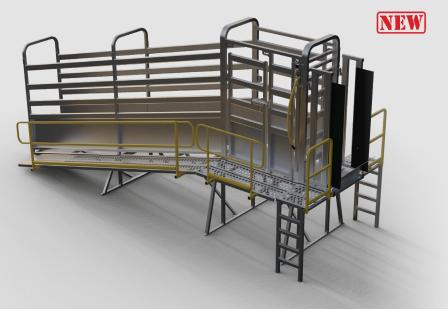
O-Flow Processing System

Are your cattle hard to work?
Make working cattle through your
crush and race easier with the Q-Flow
processing system.

- Cattle naturally work around you
- V Shaped curved race
- Design proven by cattle handling experts
- Emergency exit gates in race







Stockcare Loading Ramp

Did you know there are new guidelines for loading ramp safety standards.

Be sure your loading ramp is safe and easy to use.

- 6.5mtrs long
- Access gate for operator
- Sliding gate at truck end
- Side loading bat wings
- Safety handrail and platform
- 115x42 Beef Max rail
- CODE: LRSCBW







Bud Flow Curved Race Package

Make it easier for yourself to do cattle work by upgrading your race system and crush.

From \$15,946 to \$18,335 incl. GST Includes 5 section bud flow, race and Cow Catcher Vet Crush









Easy to use Cattle Crushes



O-Catch MKII Dual Xtreme

- Full length double parallel side squeeze vet crush
- "Smooth As" head bail operation
- · Quick, Quiet, Quality dual friction lock, head bail
- Minimal moving parts to increase longevity and decrease service issues
- Operate head bail from any position on the side of the crush
- Unique neck access for easy needling
- Removable side access gates
- All moving parts are quiet for a better experience for both operator and animals
- Sheeted rear slider
- Solid virgin rubber floor

\$11,742 incl. GST





O-Catch MKII Dual

- 3/4 length double parallel side squeeze vet crush
- "Smooth As" head bail operation
- Quick, Quiet, Quality dual friction lock, head bail
- Minimal moving parts to increase longevity and decrease service issues
- Operate head bail from any position on the side of the crush
- · Unique neck access for easy needling
- Removable side access gates
- Foot operated vet gate
- All moving parts are quiet for a better experience for both operator and animals
- Sheeted rear slider



\$9,259 incl. GST





- · Quick, Quiet, Quality dual friction lock, head bail
- Minimal moving parts to increase longevity and decrease service issues
- Operate head bail from any position on the side of the crush
- · Single row of nylon rump fingers for anti backing bar
- Foot operated vet gate
- All moving parts are quiet for a better experience for both operator and animals
- · Sheeted rear slider

\$4,778 incl.GST





COW-CATCHER






ARROWQUIP

Cattle Yard Packages


The Rural Classic

30 Head Cattle Yard

Safety Yard 55 Head Cattle Yard



MASTER	\$17,350
PRO	\$15,100
ELITE	\$11,300



MASTER	\$26,850
PRO	\$24,750
ELITE	\$18,700


ASK ABOUT OUR SPECIALISED MASTER, PRO & ELITE PACKAGES

The Rural Classic

82 Head Cattle Yard

The Breeder's Choice

140 Head Cattle Yard



MASTER	\$20,450
PRO	\$18,000
ELITE	\$13,950



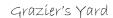
PRO	\$27,250
ELITE	\$18,400



ARROWQUIP Sheep Yard Packages

Sheep Starter Pack

50 Head Sheep Yard



710 Head Sheep Yard



MASTER \$5,900

PRO \$5,000 ELITE \$4,150 MASTER \$19,100
PRO \$16,150

PRO \$16,150

ELITE \$12,100


ASK ABOUT OUR SPECIALISED MASTER, PRO & ELITE PACKAGES

Commercial Sheep Yard

1050 Head Sheep Yard

Processing Yard

1530 Head Sheep Yard



MASTER \$22,800

PRO \$16,650

ELITE \$14,000



PRO \$20,500 ELITE \$15,000



Sheep Handling Equipment

NEW



NEW Adjustable sheep draft

- Adjustable draft
- Removable draft gates (so you can put a handler at the end of the sheeted V)
- Ergonomic handles
- 2 x tumble swing gates

Make sheep drafting a breeze

From \$3,089 incl. GST



NEW



180° Curved sheep race

Make the lead-up to your sheep handler work quicker and easier

- 180 degree race
- 5 hock bars which to stop sheep backing out of race
- Modular pin together design
- 3/4 sheeting at the entry to draw sheep flow
- Adjustable width

From \$2,669 incl. GST





8m Adjustable sheep ramp

- Make it easier for your self to load sheep with a new adjustable sheep ramp
- Side walk for operator access
- · Winch for adjustability
- Heavy duty construction

\$12,257 incl. GST








Sheep Handling Equipment

Cattle Panels





Sheep Panels







XPE Cattle Panels

- · 66x44 oval rail
- 6 rails, 1.8m high
- 2.1m long
- 350-450 MPa tensile strength

From \$225 incl. GST

Stud Manager Sheep Panels

- 66x44 oval top rail
- 53x35 oval lower rails
- 1050mm high
- 350-450MPa tensile strength



From \$218 incl. GST



Table Top Calf Cradle



- Table top cradle less back pain
- Torsion spring assist optional
- · Scissor action roll over
- Makes for easy calf marking

\$3,876 incl. GST

Sheep & Goat Catcher



- Catches the sheep securely around the belly
- Immobilises animal
- Simple easy operation which saves your back
- Great for crutching, foot paring & more

\$2,470 incl. GST save \$262



NEW SHEEP HANDLER COMING JAN 2021

Register your interest at www.arrowquip.com.au/newsheephandler











GRAB A FREE COPY The New Stockyard Package Booklet



Find a dealer at www.arrowquip.com.au/find-dealer or download now at www.arrowquip.com.au/SYB



Arrowquip products are 100% Australian made using Australian steel.

Look for the certified and trusted logo for peace of mind and quality assurance.